


(When Mom and Dad go away to help our country.)

A Deployment Guide for Children ages 5 to 7 whose families are in the National Guard National Guard Bureau-Family Program Office



A Message to Parents,

This booklet is written to help your young children think of Army and Air National Guard duty as a way to work together, to learn about new things, and to grow.

Travel with your child through the booklet.

- ♦ Read it with your child.
- ♦ Choose activities to do together.
- ♦ Use it to help them think of National Guard travel as a way of discovering a treasure chest of opportunities to stay connected even though you're going away.

We hope this booklet will help you inspire your family to see how National Guard travel can be an opportunity to help your family grow together.



Travel Planning

When Mom or Dad needs to go away, we get together to talk about the trip and make plans. We focus on positive things, so that makes it fun and exciting. Then we talk about some of the challenges, and that helps us to be prepared and even to avoid some problems.

Let's make a list of some of the questions you would like to ask your parents before their trip.

My Questions

- Why is Dad or Mom leaving?
- Where is Dad or Mom going?
- Will we all go with Dad or Mom to see them leave?
- Will Dad or Mom write letters to me?
- What is the difference in time where Dad or Mom is?
- Who will take care of me if both parents go away?
- Will I have more jobs to do at home?
- When is Dad or Mom coming home?

	Your Questions
(2)	
@	
©	
©	
©	
@	
©	
© _ -	

FAMILY TIME

Before going away, my parent who is leaving spends time with Michael and me. I enjoy these special times. As a family, we like to go to the zoo or spend time at the pool.



Sometimes we fly a kite...

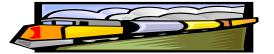




or have a picnic together.

TRAVEL LOG

Talk with your parent who is in the National Guard and find out...



When are they leaving?	
How long will they be gone?	
Where are they going?	
Why are they leaving?	
Who else is going?	
Other things about the trip	






When it's time for my Mom or Dad to leave to do their work, we give them a special "send off." It always makes us cry, but we know it's important to think good thoughts and give them a big smile for the "send off."

This is a sample of a card I made to give my parent after I gave them a great big hug.





Travel Scrapbook

Travel can take us on a journey to far away places. This is my travel scrapbook. It shows the many places where my parents travel when they need to go away to do their work. I'm proud of what they do for the National Guard.



When one of my parents goes away, they send things to me to show where they are and what they are doing. It's a special collection of "travel treasures" that I keep in a special "travel trunk."

Mom and Dad enjoy sending things to me like books and souvenirs that show the many people, places and things they see around the world.



This is some of my collection.

They also send pictures of far away places, and that helps me to learn about people around the world!







JANUARY

2003

SUNDAY	MONDAY	TUESDAY	WEDNESDAY	THURSDAY	FRIDAY	SATURDAY
			1 Happy New Year!	2	3	4
5	6 Epiphany (Three Kings Day)	7	8	9	10	11
12	13	14	15	16	17	18
19	20 Martin Luther King Day	21	22	23	24	25
26	27	28	29	30	31	

When Mom or Dad is away, I know they are busy so I send them a calendar of events and activities. That way they will know when there is a birthday, or a holiday, or a special activity that I'm doing.

Use a different color crayon to mark special days.



FEBRUARY

2003

SUNDAY	MONDAY	TUESDAY	WEDNESDAY	THURSDAY	FRIDAY	SATURDAY
						1
2 Ground Hog Day	3	4	5	6	7	8
9	10	11	12 Lincoln's Birthday	13	14 Happy Valentine's Day!	15
16	17 President's Day	18	19	20	21	22 Washington's Birthday
23	24	25	26	27	28	

February has a special day to honor the presidents of the United States. Mark the special days you and your family have in February.





2003

SUNDAY	MONDAY	TUESDAY	WEDNESDAY	THURSDAY	FRIDAY	SATURDAY
						1
2	3 Guam Discovery Day	4	5 Ash Wednesday	6	7	8
9	10 Commonwealth Day	11	12	13	14	15
16	17 St. Patrick's Day	18	19	20	21 Spring begins	22 Emancipation Day
23	24	25 Annunciation	26	27	28	29
30	31					

March is a special month because the seasons change from winter to spring.

Use a different color crayon to mark special days.



APRIL

2003

SUNDAY	MONDAY	TUESDAY	WEDNESDAY	THURSDAY	FRIDAY	SATURDAY
		1 April Fool's Day	2	3	4	5
6 Daylight Saving Time begins	7	8	9	10	11	12
13	14	15	16	17	18 Good Friday	19
20 Happy Easter	21	22 Earth Day	23	24	25	26
27	28	29	30			

April is a special time of year when the trees and flowers begin to bloom. What special days do you have for April? Use a different color crayon to mark special days.





2003

SUNDAY	MONDAY	TUESDAY	WEDNESDAY	THURSDAY	FRIDAY	SATURDAY
				1	2	3
4	5	6	7	8	9	10
11 Mother's Day	12	13	14	15	16	17
18	19	20	21	22	23	24
25	26 Memorial Day	27	28	29	30	31

May is special because it has one day that honors everyone's mother. This month also has a holiday called Memorial Day to remember people who lost their lives during a war.



JUNE

2003

SUNDAY	MONDAY	TUESDAY	WEDNESDAY	THURSDAY	FRIDAY	SATURDAY
1	2	3	4	5	6	7
8	9	10	11	12	13	14 Birthday of HM the Queen
15 Father's Day	16	17	18	19	20	21 Summer begins
22	23	24	25	26	27	28
29	30					

June is fun because summer begins. June also has a special day called Father's Day to honor everyone's father. Be sure to mark your special days.



JULY

2003

SUNDAY	MONDAY	TUESDAY	WEDNESDAY	THURSDAY	FRIDAY	SATURDAY
		1 Territory Day (Virgin Islands)	2	3 Emancipation Day (Virgin Islands)	4 Happy Fourth of July	5
6	7	8	9	10	11	12
13	14	15	16	17	18	19
20	21 Liberation Day (Guam)	22	23	24	25 Constitution Day (Puerto Rico)	26
27 Parent's Day	28	29	30	31		

The Fourth of July is a special holiday to honor our country's independence. Mark the special activities you have for July.



AUGUST

2003

SUNDAY	MONDAY	TUESDAY	WEDNESDAY	THURSDAY	FRIDAY	SATURDAY
					1	2
3	4 August Festival Days (Virgin Islands)	5	6	7	8	9
10	11	12	13	14	15	16
17	18	19	20	21	22	23
24	25	26	27	28	29	30
31						

August is "back to school" month. Have you bought your school supplies? Use a different color crayon to mark special days.



SEPTEMBER

2003

SUNDAY	MONDAY	TUESDAY	WEDNESDAY	THURSDAY	FRIDAY	SATURDAY
	1 Labor Day	2	3	4	5	6
7	8	9	10	11	12	13
14	15	16	17	18	19	20
21	22	23 Autumn begins	24	25	26 Rosh Hashanah begins at sundown	27 Rosh Hashanah
28	29	30				

September is another month when the seasons change. It's the time when autumn begins and leaves on the trees begin to change to bright red and yellow.



OCTOBER

2003

SUNDAY	MONDAY	TUESDAY	WEDNESDAY	THURSDAY	FRIDAY	SATURDAY
			1	2	3	4
5 Yom Kippur begins at sundown	6 Yom Kippur	7	8	9	10	11
12	13 Columbus Day	14	15	16	17	18
19	20	21 St. Ursula's Day (Virgin Islands)	22	23	24	25
26 Daylight Saving Time ends	27	28	29	30	31 Happy Halloween!	

October has a holiday called Columbus Day to honor the founding father of our country. October also has Halloween. What costume will you wear for Halloween? Draw a costume in the empty box beside Halloween. Use a different color crayon to mark special days.



NOVEMBER

2003

SUNDAY	MONDAY	TUESDAY	WEDNESDAY	THURSDAY	FRIDAY	SATURDAY
						1
2	3	4	5	6	7	8
9	10	11 Veteran's Day	12	13	14	15
16	17	18	19 Discovery of Puerto Rico Day	20	21	22
23	24	25	26	27 Thanksgiving Day	28	29
30						

November has Thanksgiving Day to express gratitude for our blessings. Use a different color crayon to mark special days.



DECEMBER

2003

SUNDAY	MONDAY	TUESDAY	WEDNESDAY	THURSDAY	FRIDAY	SATURDAY
	1	2	3	4	5	6
7 Pearl Harbor Remembrance Day	8	9	10	11	12	13
14	15	16	17	18	19 Hanukkah begins at sundown	20 Hanukkah
21	22 Winter begins	23	24	25 MERRY CHRISTMAS!	26	27
28	29	30	31 New Year's Eve			

December is the last month of the year and a time when winter begins. It's a time when many people celebrate Christmas. What special things are you doing this month?

Use a different color crayon to mark special days.



My family and I have started a walk-a-thon. We walk each day and add together the distance we cover until we walk the same number of miles my parent has traveled for the National Guard. It's our way of taking part and remembering what my parent is doing for our country.

Today's Date	How Far We Walked Today



It's fun and exciting to know that my parent is coming home! Michael and I begin thinking of things to talk about and do with them. We know they will have lots of stories to tell us - and we'll have lots of stories to tell them! We're always happy to see Mom and Dad when they come home, but there are things that worry us, too.

Michael and I decided to make a list of questions we want to ask our parent when they come home. Add your questions to the notebook.



Many children have these same questions. Parents are concerned about coming home too. When our family gets together, we talk about the worries and that helps us find ways to make things better.



Michael and I make a homecoming banner when Mom or Dad comes home.

It lets them know how excited we are to see them!

HOMECOMING TIPS:

- Take it slowly—it takes time getting used to being together again.
- Let your parents have time to be alone together.
- Under the control of the control of
- © Give your returning parent time to be alone.
- Tell your parents you love them!
- © Share with them the treasures you've collected from their travels.

